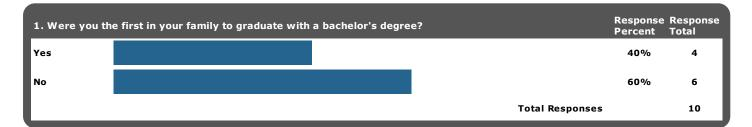
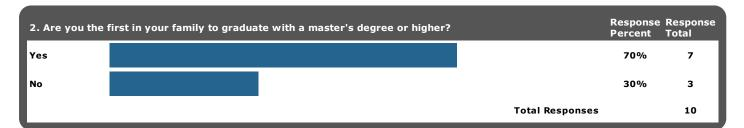
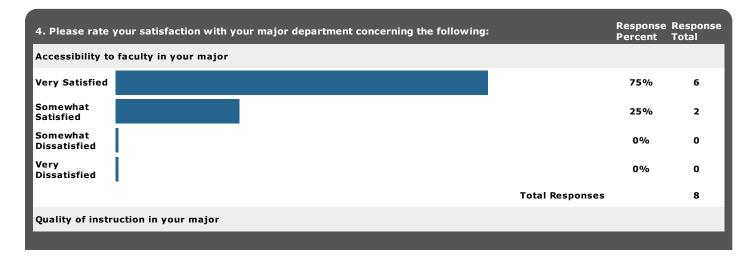
2021-2022 Graduating MBA Survey





| 3. How satisfied are you with the following? | | Response Percent | Response Total |
|--|-----------------|---------------------|-------------------|
| Your overall RSU experience | | | |
| Very Satisfied | | 75% | 6 |
| Somewhat Satisfied | | 25% | 2 |
| Somewhat Dissatisfied | | 0% | 0 |
| Very Dissatisfied | | 0% | 0 |
| | Total Responses | | 8 |
| Your overall Department experience | | | |
| Very Satisfied | | 75% | 6 |
| Somewhat Satisfied | | 25% | 2 |
| Somewhat Dissatisfied | | 0% | 0 |
| Very Dissatisfied | | 0% | 0 |
| | Total Responses | | 8 |



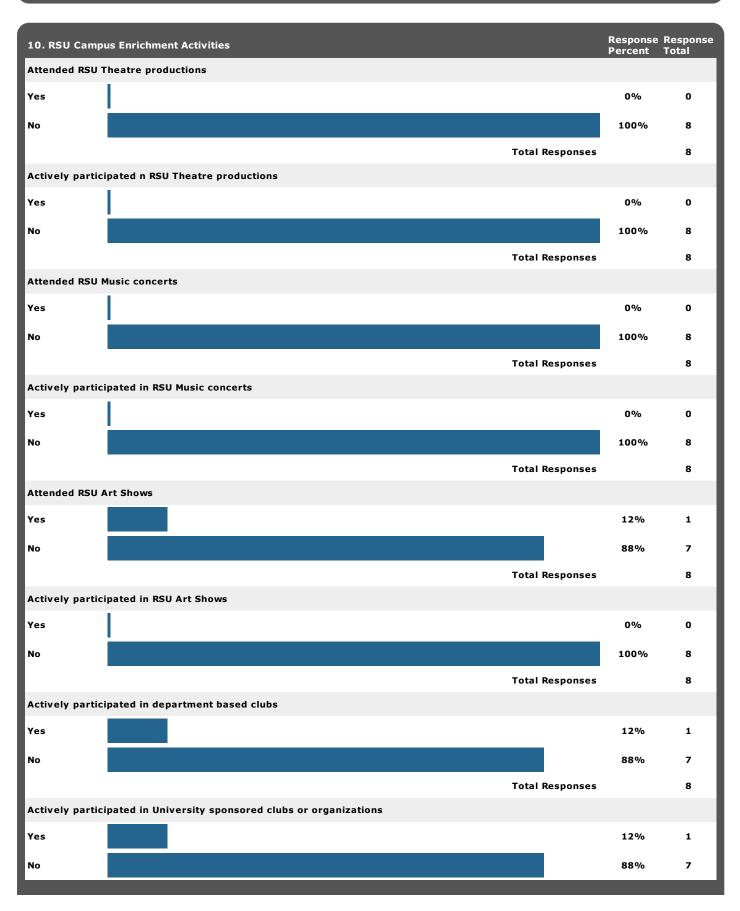
| 4. Please rate your satisfaction with your major department concerning the following: | | Response Percent | Response Total |
|---|-----------------|---------------------|-------------------|
| Very Satisfied | | 50% | 4 |
| Somewhat Satisfied | | 38% | 3 |
| Somewhat Dissatisfied | | 12% | 1 |
| Very Dissatisfied | | 0% | 0 |
| Maintenance of high academic standards | Total Responses | | 8 |
| Very Satisfied | | 62% | 5 |
| Somewhat | | 25% | 2 |
| Satisfied Somewhat | | 12% | 1 |
| Dissatisfied Very | | 0% | 0 |
| Dissatisfied | Total Responses | 0 70 | 8 |
| Academic advising in your major | | | |
| Very Satisfied | | 88% | 7 |
| Somewhat Satisfied | | 12% | 1 |
| Somewhat Dissatisfied | | 0% | 0 |
| Very Dissatisfied | | 0% | o |
| i i | Total Responses | | 8 |
| Availability of faculty for academic help | | | |
| Very Satisfied | | 75% | 6 |
| Somewhat Satisfied | | 25% | 2 |
| Somewhat Dissatisfied | | 0% | o |
| Very Dissatisfied | | 0% | o |
| | Total Responses | | 8 |
| Preparation for classes in your major | | | |
| Very Satisfied Somewhat | | 75% | 6 |
| Satisfied Somewhat | | 25% | 2 |
| Dissatisfied | | 0% | 0 |
| Very Dissatisfied | | 0% | 0 |
| Intellectual challenge in your major | Total Responses | | 8 |
| Very Satisfied | | 62% | 5 |
| Somewhat | | 38% | 3 |
| Satisfied Somewhat | | 0% | 0 |
| Dissatisfied Very | | 0% | 0 |
| Dissatisfied | Total Responses | U-/0 | 8 |
| | | | - |

| 4. Please rate your satisfaction with your major department concerning the following: | | Response Percent | Response Total |
|---|----------------|---------------------|-------------------|
| Helping you prepare for your chosen career | | | |
| Very Satisfied | | 88% | 7 |
| Somewhat Satisfied | | 12% | 1 |
| Somewhat Dissatisfied | | 0% | o |
| Very Dissatisfied | | 0% | o |
| т | otal Responses | | 8 |
| Your overall experience in your major | | | |
| Very Satisfied | | 88% | 7 |
| Somewhat Satisfied | | 12% | 1 |
| Somewhat Dissatisfied | | 0% | 0 |
| Very Dissatisfied | | 0% | 0 |
| т | otal Responses | | 8 |

| 9. How satisfied are you with your progression toward | d attaining the following outcomes at RSU? Response Res Percent Tot | |
|--|--|-----|
| Thinking critically and creatively | | |
| Very Satisfied | 62% | 5 |
| Somewhat Satisfied | 25% | 2 |
| Somewhat Dissatisfied | 12% | 1 |
| Very Dissatisfied | 0% | 0 |
| | Total Responses | 8 |
| Acquiring, analyzing, and evaluating knowledge of hum | nan cultures and the physical and natural world | |
| Very Satisfied | 62% | 5 |
| Somewhat Satisfied | 38% | 3 |
| Somewhat Dissatisfied | 0% | 0 |
| Very Dissatisfied | 0% | 0 |
| | Total Responses | 8 |
| Using written, oral, and visual communication effective | ely | |
| Very Satisfied | 75% | 6 |
| Somewhat Satisfied | 12% | 1 |
| Somewhat Dissatisfied | 12% | 1 |
| Very Dissatisfied | 0% | 0 |
| | Total Responses | 8 |
| Developing an individual perspective on the human exvalues | perience, and demonstrate an understanding of diverse perspectives a | and |
| Very Satisfied | 75% | 6 |
| | | |

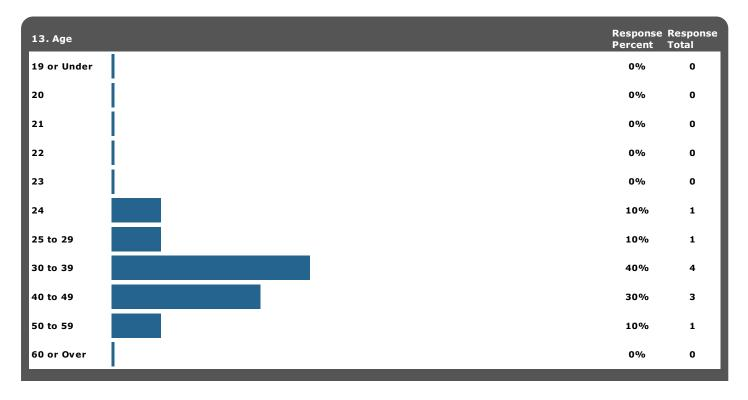
| 9. How satisfie | d are you with your progression toward attaining the following outcomes at RSU? | | Response Total |
|--------------------------|--|----------|-------------------|
| Somewhat Dissatisfied | | 12% | 1 |
| Very Dissatisfied | | 0% | 0 |
| | Total R | esponses | 8 |
| Demonstrating | civic knowledge and engagement, ethical reasoning, and skills for lifelong learning | | |
| Very Satisfied | | 88% | 7 |
| Somewhat Satisfied | | 12% | 1 |
| Somewhat Dissatisfied | | 0% | 0 |
| Very Dissatisfied | | 0% | 0 |
| | Total R | esponses | 8 |
| Mastering the s | pecific outcomes of your degree program | | |
| Very Satisfied | | 75% | 6 |
| Somewhat Satisfied | | 12% | 1 |
| Somewhat Dissatisfied | | 12% | 1 |
| Very Dissatisfied | | 0% | 0 |
| | Total R | esponses | 8 |
| Achieving intel | lectual growth | | |
| Very Satisfied | | 88% | 7 |
| Somewhat Satisfied | | 12% | 1 |
| Somewhat Dissatisfied | | 0% | 0 |
| Very Dissatisfied | | 0% | 0 |
| | Total R | esponses | 8 |
| Preparing for fo | urther study | | |
| Very Satisfied | | 88% | 7 |
| Somewhat Satisfied | | 12% | 1 |
| Somewhat Dissatisfied | | 0% | 0 |
| Very Dissatisfied | | 0% | 0 |
| | | esponses | 8 |
| | onal growth (developing self-understanding, self-discipline and mature attitudes,val | | |
| Very Satisfied | | 88% | 7 |
| Somewhat Satisfied | | 12% | 1 |
| Somewhat Dissatisfied | | 0% | 0 |
| Very Dissatisfied | | 0% | 0 |
| | Total R | esponses | 8 |
| | ol growth (understanding others and their views, adapting successfully to a variety of | - | |
| Very Satisfied | | 75% | 6 |
| Somewhat Satisfied | | 12% | 1 |

| 9. How satisfied are you with your progression toward attaining the following outcomes at RSU? | | e Response Total |
|--|-----|---------------------|
| Somewhat Dissatisfied | 12% | 1 |
| Very Dissatisfied | 0% | 0 |
| Total Respons | es | 8 |



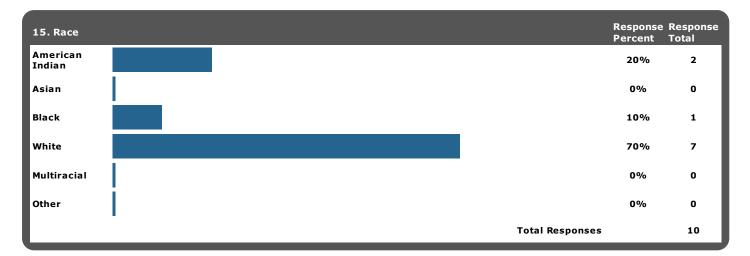
| 10. RSU Campu | us Enrichment Activities | | Response Percent | Response Total |
|------------------|------------------------------|-----------------|---------------------|-------------------|
| | | Total Responses | | 8 |
| Attended Unive | rsity sponsored concerts | | | |
| Yes | | | 0% | 0 |
| No | | | 100% | 8 |
| | | Total Responses | | 8 |
| Attended RSU s | porting events | | | |
| Yes | | | 12% | 1 |
| No | | | 88% | 7 |
| | | Total Responses | | 8 |
| Actively partici | pated in RSU sporting events | | | |
| Yes | | | 0% | 0 |
| No | | | 100% | 8 |
| | | Total Responses | | 8 |
| Attended tutori | ng sessions | | | |
| Yes | | | 25% | 2 |
| No | | | 75% | 6 |
| | | Total Responses | | 8 |






| 13. Age | | Response Percent | Response Total |
|---------|-----------------|---------------------|-------------------|
| | Total Responses | | 10 |







| 19. How many years of work experience do you currently have in the workplace? | Average Number | Response Total |
|---|-------------------|-------------------|
| Text Box 1 View Responses | 15 | 8 |
| Tota | al Responses | 8 |

| 20. Please check all the options below that are true for you in the last year or in the coming year. | Response Percent | Response Total |
|--|---------------------|-------------------|
| I have received a pay raise. | 56% | 5 |
| I have received a promotion. | 33% | 3 |
| I am changing jobs/experiencing a career change. | 11% | 1 |

| 20. Please check all the options below that are true for you in the last year or in the coming year. | Response Percent | Response Total |
|--|---------------------|-------------------|
| Other Selection: View Responses | 0% | 0 |
| Total Responses | | 9 |

| 5. | What are your post graduation employment plans? |
|----|---|
| 1. | I am currently working as a senior accountant at a large company. This was because I recently graduated with my MBA. |
| 2. | Stay at the same company I'm at now. |
| 3. | Continue to work with Tulsa Public Schools while continuing my education for a DBA |
| 4. | Remain with my employer or take advantage of opportunities I'm now qualified to pursue. |
| 5. | Promotions and my current job |
| 6. | Continue with my current employer which helps municipalities throughout the state. |
| 7. | Continuing my career at Pepsi which is based in Tulsa. Worked with current employer through most of my undergrad and all of my graduate career. |

8. I was recently promoted from a Security Supervisor to a Security Manager at the Hard Rock Casino.

6. What originally attracted you to your degree program?

| 1. | I enjoyed the Bachelor's program at RSU so I decided to pursue an MBA. |
|----|---|
| 2. | Striving to do something that nobody else in my family did. |
| 3. | Cost and location |
| 4. | Attain business credential as someone who works in business but has an undergraduate degree in a non-business field. |
| 5. | Fast Track |
| 6. | The flexibility of an MBA, the program being online, and the cost |
| 7. | Availability and accessibility for first- generation college student. Affordability and flexible class schedules were also large factors. |
| 8. | I am married with 4 boys and work full time. Having the online option really helped me decide to complete the MBA program at RSU. |

| 7. | 7. Does your original attraction to the degree still hold true? | | | | |
|----|---|--|--|--|--|
| 1. | Yes | | | | |
| 2. | Yes | | | | |
| 3. | Yea | | | | |
| 4. | Yes | | | | |
| 5. | Yes, very satisfied with the outcome. | | | | |
| 6. | Yes | | | | |
| 7. | Yes | | | | |
| 8. | Yes. | | | | |

| 8. If it has changed, how or why has it changed? | | |
|--|---------------------|--|
| 1. | n/a | |
| 2. | It has not changed. | |
| 3. | N/A | |

| ı | |
|----------------|--|
| | |
| | |
| | |
| \blacksquare | |
| 3. | N/A |
| 4. | Thank you for taking a chance on me. I had like a 2.5 GPA undergrad. For my MBA program, I received a 4.0 GPA. |

| 16. | 6. What is your cumulative GPA? | | | | |
|-----|---------------------------------|--|--|--|--|
| 1. | 3.7 | | | | |
| 2. | 3.98 | | | | |
| 3. | 3.66 | | | | |
| 4. | 3.85 | | | | |
| 5. | 3.75 | | | | |
| 6. | 4.0 | | | | |

| 17. V | 17. What was your undergraduate GPA? | | | | |
|-------|--------------------------------------|--|--|--|--|
| 1. | 3.6 | | | | |
| 2. | 3.5 | | | | |
| 3. | 3.24 | | | | |
| 4. | 3.5 | | | | |
| 5. | 3.60 | | | | |
| 6. | 2.5 | | | | |

