

# 2016 – 2017 FIRST DESTINATION SURVEY

REPORT FOR GRADUATES BETWEEN
AUGUST 2016 AND MAY 2017

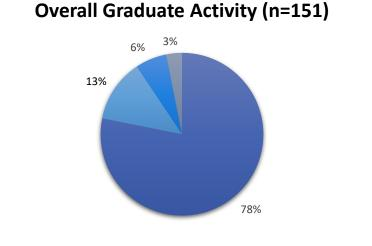
OFFICE OF CAREER SERVICES
WWW.HIREHILLCATS.COM

## **TABLE OF CONTENTS**

All Gra	aduates	Pag	e(s)
	Executive Summary		5-6
	Outcomes – Overall Statistical and Historical Breakdown		7
	Salary and Recruiter Date		7
	On-Campus Recruiting Companies and Graduate Schools		8-11
Schoo	l of Professional Studies		
	Executive Summary		15
	Outcomes – Overall Statistical Breakdown		15
	Outcomes by Major – Graduate and Undergraduate Programs	i	16-23
Schoo	l of Arts & Sciences		
	Executive Summary		27
	Outcomes – Overall Statistical Breakdown		27
	Outcomes by Major – Undergraduate Programs		28-32

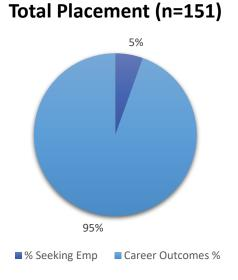
#### **EXECUTIVE SUMMARY**

A total of 621 students graduated from Rogers State University between August 2016 and May 2017. Of that total, responses were received from 151 (24%) students. Responses indicated that 114 (75%) graduates had accepted employment, either full-time or part-time, 20 (13%) were continuing education, 8 (5%) were still seeking employment, 6 (4%) were planning to continue education but not yet enrolled, and 2 (1%) would not be continuing education or seeking employment.



Of the 151 responding graduates, 5% were still seeking employment, resulting in a 95% placement rate for Rogers State University graduate and undergraduate students for 2016-2017.


■ Total % Emp ■ % Cont Ed ■ % Seeking Emp ■ % Not Seeking



5

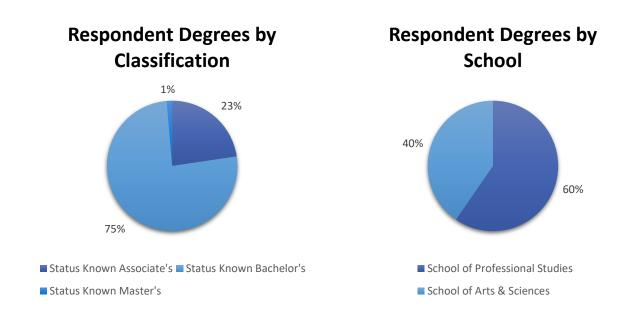
## **EXECUTIVE SUMMARY, CONTINUED**

Of the 621 graduates, 211 (34%) students graduated with an Associate degree, 403 (65%) students graduated with a Bachelor degree, and 7 (1%) students graduated with a Master's degree.



Of the 151 respondents, 34 (23%) students graduated with an Associate degree, 114 (75%) students graduated with a Bachelor degree, and 2 (1%) students graduated with a Master's degree.

Further, of the 151 respondents, 90 (60%) graduated with degrees from the School of Professional Studies, and 61 (40%) graduated with degrees from the School of Arts & Sciences.



## Rogers State University - Overall Statistical & Historical Breakdown

#### Overall Statistical Breakdown, 2016-2017

	Undergraduate	Percentage	Graduate	Percentage	Total	Percentage
Respondents	149	24%	2	29%	151	24%
Not Reached	465	76%	5	71%	470	76%
<b>Total Graduates</b>	614	100%	7	100%	621	100%

#### Overall Historical Breakdown, 2015-2017

	2015-2016		2016-2017		
	Total	Percentage	Total	Percentage	
Respondents	64	10%	151	24%	
Not Reached	560	90%	470	76%	
<b>Total Graduates</b>	624	100%	621	100%	

#### Overall Undergraduate Historical Breakdown, 2015-2017

	2015-2016		2016-2017		
	Total	Percentage	Total	Percentage	
Respondents	63	10%	149	24%	
Not Reached	554	90%	465	76%	
<b>Total Graduates</b>	617	100%	614	100%	

#### Overall Graduate Historical Breakdown, 2015-2017

	2015-2016		2016-2017		
	Total	Percentage	Total	Percentage	
Respondents	1	14%	2	29%	
Not Reached	6	86%	5	71%	
<b>Total Graduates</b>	7	100%	7	100%	

#### **Salary Data**

Salary data was provided by 86 (84%) reporting graduates of 2016-2017. The salary mean of all reporting graduates is \$37,692.55. The salary median of all reporting graduates is \$37,600.00. Bonus data was provided by 15 (17%) reporting graduates of 2016-2017. The bonus mean of all reporting graduates is \$5,292.87. The bonus median of all reporting graduates is \$5,000.00.

#### **Recruiter Data**

A total of 71 companies and graduate programs recruited on-campus for graduates of 2016-2017 by attending the Fall 2016 and Spring 2017 Career Fair hosted by Career Services. A total of 60 companies or graduate programs recruited graduates by attending the 2017 Tulsa Collegiate Job Fair. A total of 34 organization and universities recruited graduates by attending 2017 Mental Health Week activities on-campus. A total of 14 organizations recruited graduates on-campus by volunteering for student events.

## On-Campus Recruiting at Fall 2016 & Spring 2017 Career Fair

Aflac OSU in Tulsa

Alltran Financial OSU Medical Center

ArcBest Corporation OSU-Tulsa Graduate Student Services

BKD, LLP Cent

Brookdale OU-TU School of Community Medicine

Carter Healthcare OU-Tulsa

Cherokee Nation Businesses OU-Tulsa & OU's College of Liberal Studies

Claremore Area Chamber of Commerce Parker University, College of Chiropractic

Cleveland University Kansas City Paycom

Communication Solutions Pittsburg State University Graduate School Community Food Bank of Eastern Oklahoma RCB Bank

Comptroller of Public Accounts RSU Graduate Program

ConocoPhillips Shadow Mountain Behavioral Health

Cox Media Group Sherwin-Williams
Creoks Behavioral Health Services Southern Nazarene University

CrossCom Spirit AeroSystems

Dallas Police Department Springfield Police Department

Department of Human Services St. John

Enterprise Holdings The University of Oklahoma College of Law

FFO Home The University of Tulsa College of Law

Gifted Healthcare TU Paralegal Program

Grand Lake Mental Health Center, Inc.

Tulsa Athletics

Grant Gingerich Insurance Agency, Inc.

Tulsa County

Griffin Communications

Tulsa County Sheriff Office

Hillcrest Hospital Claremore

Tulsa Fire Department

Tulsa Health Department

Laureate Institute for Brain Research Tulsa Police Department

Macys Fulfillment Center University of Arkansas

Mays Home Care University of Tulsa Graduate Business

Melton Truck Lines Programs

N2N HR Solutions

University of Tulsa Graduate School

N2N University

US Army

Northeastern State Unviersity

Verizon

Northwestern Mutual YMCA of Greater Tulsa

Oklahoma National Guard Oklahoma Veterans Center

**Oral Roberts University** 

Oklahoma Wesleyan University

#### **TOTAL EMPLOYERS & GRADUATE SCHOOLS ON-CAMPUS: 71**

## **Employers & Graduate Schools Recruiting at Tulsa Collegiate Job Fair 2017**

ArcBest OSU-Tulsa Arkansas DHS OU-Tulsa

Arvest Bank OU-TU School of Community Medicine

Blue Cross Blue Shield Paycom
CAP Tulsa Pennwell
Cherokee Nation Businesses Penske

City Year Reading Partners
College Bound Academy Rogers State University
Community Food Bank of Eastern Oklahoma Sherwin-Williams
Counseling and Recovery Services of Southwest Power Pool

Oklahoma Spherexx.com

CREOKS Springfield Police Department

Dallas Police Department Targa Resources

Enterprise University of Tulsa Graduate Business
GDH Consulting Programs

IFMA Tulsa Tinker Air Force Base

International Insurance Brokers

JoCo

KIPP Tulsa

Tulsa Athletic

Tulsa County

Tulsa Health Department

Lufthansa Tulsa Police Department
Magellan Midstream Partners Tulsa Public Schools

Medxcel University of Arkansas - Walton College of

Micahtek Business

National Security Agency University of Tulsa - College of Law

New York Life US Army

Northeastern State University - Graduate

Business Programs

US Customs & Border Patrol

US Department of State

US Marine Corps

Oklahoma State Auditor & Inspector Verizon
Oral Roberts University Vertafore

Oral Roberts University - Graduate Waterfield Energy Software

Programs WeGoLook

**TOTAL EMPLOYERS & GRADUATE SCHOOLS RECRUITING: 60** 

## **On-Campus Recruiting for Mental Wealth Day 2017**

Cherokee Nation Behavioral Health

Claremore DHS/Child Support Services

**Counseling & Recovery Services** 

Creoks

**Dayspring Community Services** 

**Department of Human Services** 

Department of Vocational Rehabilitation Services

Dynamic Independence

ED PSYCH at OSU

Family Crisis & Counseling

Grand Lake Mental Health Center

Green Country Chiropractic

Langston University-Tulsa

NAMI Tulsa

New Hope Oklahoma

Northeastern State University

**ODMHSAS** 

Oklahoma Family Network

OSU-Tulsa

**OSU-Tulsa Graduate Student Services** 

OU-Tulsa & OU's College of Liberal Studies

Parkside Psychiatric Hospital

PEO Chapter CY

Pregnancy Resource Center of Owasso

**Retired Psychiatrist** 

**Rogers County Youth Services** 

Sex Trafficking and SCFD

Shadow Mountain Behavioral Health

Southern Nazarene University

TEAM ROC/Grand Lake Mental Health Center

The Demand Project

Veteran Center

Volunteers for Youth

William W. Barnes CAC

**TOTAL EMPLOYERS & GRADUATE SCHOOLS RECRUITING: 34** 

## **Organizations On-Campus Recruiting 2016-2017**

Chick-Fil-A Claremore
Girl Scouts of Eastern Oklahoma
Grand Canyon University
Macy's Distribution Center
Oklahoma National Guard
Peace Corps
Project Transformation
Sword and Shield Family Insurance

#### **TOTAL ORGANIZATIONS RECRUITING: 8**

## **Organizations On-Campus Mock Interview Volunteers 2016-2017**

City of Claremore
Claremore Collective
Claremore First United Methodist Church
Claremore Industrial Economic Development Authority
Conoco Phillips
Enterprise
Fortna CPA
J.M. Davis Arms Museum
Maurices
Preferred Pediatrics
RCB Bank
Rogers State University
SEC Technical
State Farm

**TOTAL ORGANIZATIONS RECRUITING: 14** 



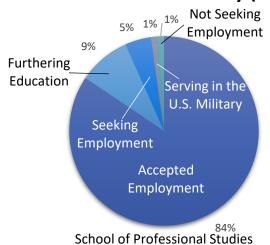
## **School of Professional Studies**

REPORT FOR GRADUATES BETWEEN
AUGUST 2016 AND MAY 2017

## **School of Professional Studies (2016-2017) Executive Summary**

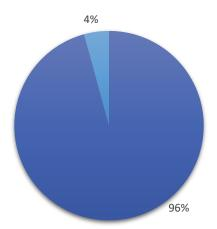
A total of 423 students earned degrees from the School of Professional Studies between August 2016 and May 2017. Outcomes were obtained for 21% of the students. Responses indicated that 76 (84%) graduates had accepted employment, 8 (9%) were continuing their education, 4 (5%) were still seeking employment, 1 (1%) was serving in the United States Military, and 1 (1%) would not be continuing education or seeking employment.

## **Overall Graduate Activity (n=90)**



Of the 90 graduates reporting, 4% were still seeking employment resulting in a 96% placement rate for the School of Professional Studies graduate and undergraduate students for 2016-2017.

## **Total Placement (n=90)**



For the School of Professional Studies, responses were not recorded for the following Bachelor degrees: Nursing: BSN.

## **Master of Business Administration**

Seven graduates with 14% reporting.

Of 2 Respondents



**<u>Hiring Employers:</u>** Rogers State University

## **Bachelor of Applied Technology**

Fourteen graduates with 14% reporting.

Of 2 Respondents



**<u>Hiring Employers:</u>** Lowes; Northrop Grumman

#### **Bachelor of Business Administration**

One-hundred eleven graduates with 29% reporting.

Of 32 Respondents



<u>Hiring Employers:</u> Neely Insurance Agency; Ross Group; Wah Zha Zhi Health Center; Windstream Telecommunications; Verizon, Verdigris Public School; Broken Arrow Public School; TTCU Federal Credit Union; Osage Nation; Enterprise Holdings; Arvest Bank; Grand River Dam Authority; RibCrib; Youth Services of Tulsa; Kellogg Engineering; Hertz Corporation; City of Pryor Creek; ConocoPhillips; CNE; Cherokee Nation Businesses; PoolCorp; Phillips 66; Boys and Girls Club of Southwest Missouri; Kevin Fortna CPA, PLLC.; Ernst & Young

## **Bachelor of Business Information Technology**

Nine graduates with 11% reporting.

Of 1 Respondent

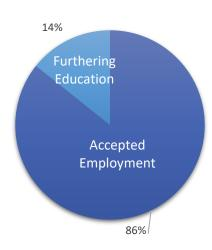


**Hiring Employers:** Targa Resources

#### **Bachelor of Justice Administration**

Nineteen graduates with 37% reporting.

**Of 7 Respondents** 



Hiring Employers: Tulsa Police Department; Rogers State University; Rogers County; City of Sand

Springs; Life Church; Mobile Destination

**Graduate Schools:** Texas A&M University-Commerce

### **Bachelor of Nursing: RN-to-BSN**

Thirty-eight graduates with 11% reporting.

**Of 4 Respondents** 



<u>Hiring Employers:</u> Oklahoma State University Medical Center; Saint Francis Hospital; Hillcrest Medical Center

#### **Bachelor of Organizational Leadership**

Thirty-two graduates with 16% reporting.

**Of 5 Respondents** 

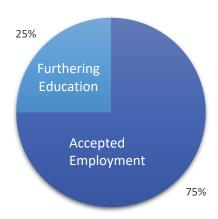


<u>Hiring Employers:</u> Saint Francis Hospital – Warren Clinic; Atlas Property Management; United States Military; Rogers State University – Bartlesville

### **Bachelor of Sport Management**

Thirty-two graduates with 25% reporting.

Of 8 Respondents



<u>Hiring Employers:</u> Friends Public School; Oklahoma State Department of Health; Cottey College;

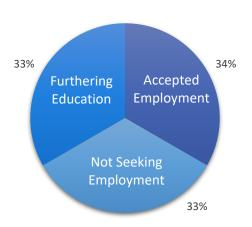
Cardinal Group Management; Bay Ltd.; Verdigris Public School

**Graduate Schools:** University of North Alabama; Northeastern Oklahoma A&M College

## **Associate of Accounting**

Ten graduates with 30% reporting.

Of 3 Respondents



**<u>Hiring Employers:</u>** Elite Fabricators, LLC

**<u>Undergraduate Schools:</u>** Northeastern State University

### **Associate of Applied Technology**

Nine graduates with 22% reporting.

Of 2 Respondents

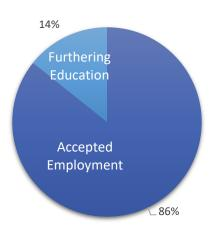


Hiring Employers: Vic Boyer; Chevron-Phillips Chemical

#### **Associate of Business Administration**

Fifty-two graduates with 13% reporting.

**Of 7 Respondents** 



Hiring Employers: Army Aviation Support Facility; Kids First

**Undergraduate Schools:** Rogers State University

#### **Associate of Computer Science**

Eight graduates with 25% reporting.

Of 2 Respondents



Hiring Employers: Chelsea Public Schools; Cherokee Nation Entertainment

## **Associate of Criminal Justice Studies**

Eight graduates with 13% reporting.

Of 1 Respondent



**<u>Hiring Employers:</u>** Osage Nation

## **Associate of Emergency Medical Services**

Seven graduates with 14% reporting.

Of 1 Respondent



## **Associate of Nursing**

Twenty-two graduates with 59% reporting.

Of 13 Respondents



<u>Hiring Employers:</u> Jane Phillips Medical Center; Saint Francis Hospital; Saint Francis Health Systems; St. John Hospital—Tulsa; Hillcrest Medical Center; St. John Medical Center



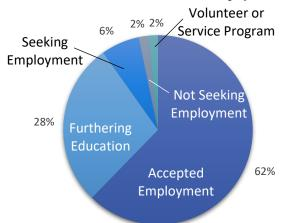
## School of Arts & Sciences

REPORT FOR GRADUATES BETWEEN
AUGUST 2016 AND MAY 2017

## **School of Arts & Sciences (2016-2017) Executive Summary**

A total of 198 students earned degrees from the School of Arts & Sciences between August 2016 and May 2017. Outcomes were obtained for 31% of the students. Responses indicated that 38 (62%) graduates had accepted employment, 17 (28%) were continuing their education, 4 (6%) were still seeking employment, 1 (2%) was participating in a volunteer or service program, and 1 (2%) would not be continuing education or seeking employment.

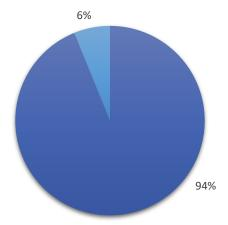




School of Arts & Sciences

Of the 61 reporting graduates, 6% were still seeking employment, resulting in a 94% placement rate for the School of Arts & Sciences undergraduate students for 2016-2017.

## **Total Placement (n=61)**



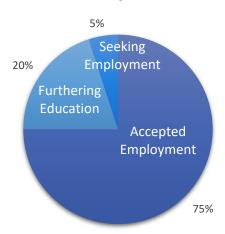
School of Arts & Sciences

For the School of Arts & Sciences, responses were not recorded for the following Bachelor degrees: General Studies, History, Social Studies Education, and Elementary Education. Responses were not recorded for the following Associate degrees: Biological Science, Liberal Arts, Secondary Education, Social Science, and Physical Science.

#### **Bachelor of Biology**

Forty-two graduates with 48% reporting.





<u>Hiring Employers:</u> Saint Francis Hospital; BioLife Plasma Services; Claremont Elementary; United States Army Corps of Engineers; Valeant Pharmaceuticals; Bat Conservation International; Suburban Chevrolet; Rogers State University; Healthcare Innovations; Kum & Go, LLC; Goldfield Giants

<u>Graduate Schools:</u> Cleveland University—Kansas City; Arkansas College of Osteopathic Medicine; University of Oklahoma – Tulsa; Colorado State University

## **Bachelor of Communications**

Twenty-four graduates with 33% reporting.

**Of 8 Respondents** 

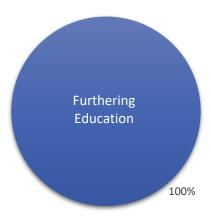


<u>Hiring Employers:</u> Social Security Administration Office of Hearings Operations; Tulsa World; City of Claremore; Dallas Cowboys Merchandising; Booking.com

## **Bachelor of Community Counseling**

Seven graduates with 29% reporting.

Of 2 Respondents

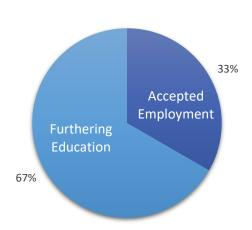


**Graduate Schools:** Oklahoma State University—Tulsa; University of Central Missouri

## **Bachelor of Liberal Arts**

Eleven graduates with 27% reporting.

Of 3 Respondents



**Hiring Employers:** Peace Corps

**Graduate Schools:** University of Oklahoma—Tulsa; University of Oklahoma

## **Bachelor of Military History**

Four graduates with 25% reporting.

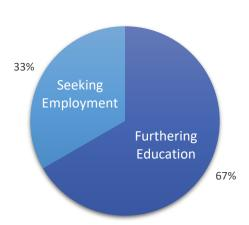
Of 1 Respondent



#### **Bachelor of Public Affairs**

Six graduates with 33% reporting.

Of 3 Respondents

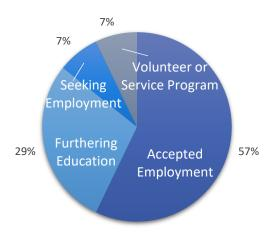


**Graduate Schools:** University of Oklahoma College of Law

## **Bachelor of Social Science**

Thirty-five graduates with 40% reporting.

Of 14 Respondents



Hiring Employers: Claremore High School; Safenet Services; Bright Beginnings; Skiatook Public

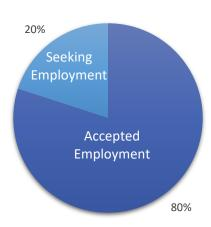
Schools; Northeastern Oklahoma A&M College; Bixby Public School;

**Graduate Schools:** Concordia University – Montreal; University of Oklahoma – Tulsa

## **Bachelor of Visual Arts**

Sixteen graduates with 31% reporting.

**Of 5 Respondents** 

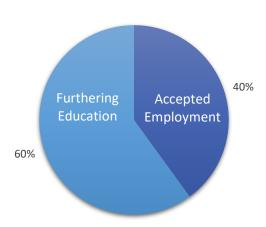


Hiring Employers: Stan Johnson Company; Bass Pro Shops; Wohali

## **Associate of Elementary Education**

Thirteen graduates with 38% reporting.

**Of 5 Respondents** 



Hiring Employers: Verdigris Public School;

<u>Undergraduate Schools:</u> Rogers State University; Cameron University—Rogers State University



Report Generated
By
Career Services Marketing Intern

Hailey Gillispie, RSU MBA Candidate